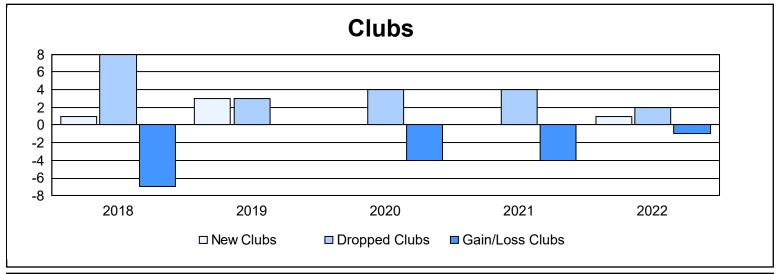
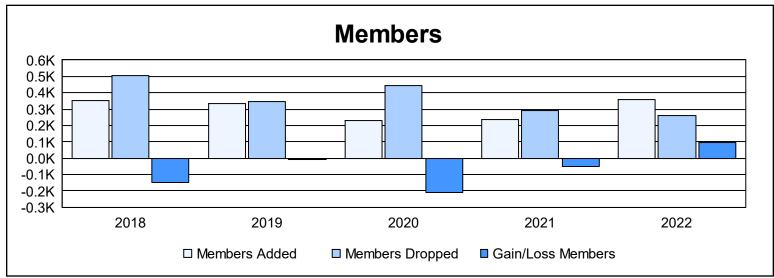
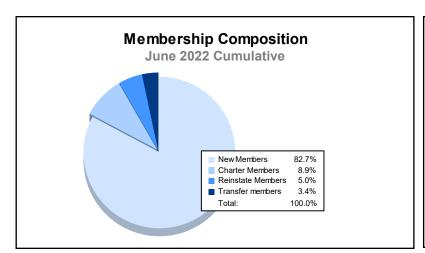
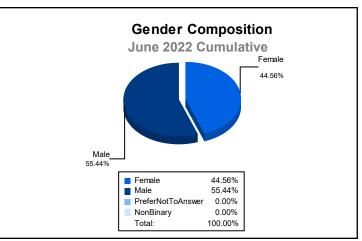
District 2 S4 As of June 2022 Cumulative

Year	New Clubs	Dropped Clubs	Gain/ Loss Clubs	New Members	Charter Members	Reinstate Members	Transfer Members	Total Member Added	Total Members Dropped	Gain/ Loss Members
2017-2018	1	8	-7	236	82	17	20	355	505	-150
2018-2019	3	3	0	196	99	30	10	335	345	-10
2019-2020	0	4	-4	151	38	29	13	231	442	-211
2020-2021	0	4	-4	197	10	16	15	238	289	-51
2021-2022	1	2	-1	296	32	18	12	358	261	97
Average	1	4	-3	215	52	22	14	303	368	-65









MBR0065 Page 2 of 2 4/10/2023 8:11:36AM